WESANCO ZSI

CUSH-A-GLIDE™

THE SIMPLICITY OF THE CUSH-A-GLIDE!



Made in USA

- Made from Trusted High Quality
 TPE Material
- Prevents Galvanic Corrosion
- Suitable for Indoor or Outdoor
- Size range of $^{1}/_{4}$ " up to $2-^{1}/_{8}$ " O.D.
- One Piece Molded Split Ring Design

Easily Installed in Seconds

- Allows for Expansion & Contraction of Copper Tube & Pipe
- Excellent Alternative to Stainless or Galvanized Clamps
- Fits Tightly and Securely Against Mounting Surfaces
- Temperature range:
 -50°F to +275°F (-45°C to +135°C)





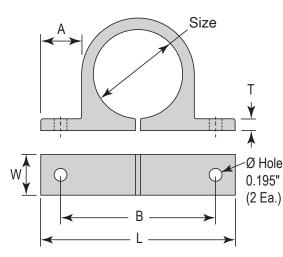
ZSIINC.COM | 800-323-7053

ZSi & Wesanco are part of the Ideal Tridon Group. Learn more at idealtridongroup.com



The Cush-A-Glide is designed for fast installation of copper tube or pipe, and can be easily installed in seconds with fasteners of your choice. Just spread the clamp apart placing it over the top of a tube or pipe and fasten one side. Push in the opposite side to the desired tightness, allowing for expansion and contraction, then fasten the other side.

It's just that simple!





		Pipe, Hose		Dimensions – inches				
Part No.		or Tube Size	Size	A	В	L	T Thickness	W
CAGE	304	1⁄4"	0.245" (6mm)	0.500" (13mm)	1.000" (25mm)	1.465" (37mm)	0.110" (3mm)	0.375" (10mm)
CAGE	306	3/8"	0.370" (9mm)		1.125" (29mm)	1.590" (40mm)		
CAGE	308	1/2"	0.495" (13mm)		1.250" (32mm)	1.715" (44mm)		
CAGE	310	5/8"	0.620" (16mm)	0.563" (14mm)	1.500" (38mm)	2.045" (52mm)	. 0.150" (4mm)	0.500" (13mm)
CAGE	314	7⁄8"	0.870" (22mm)		1.750" (44mm)	2.295" (^{58mm)}		
CAGE	318	1 ¹ ⁄8"	1.120" (28mm)	0.625" (16mm)	2.125" (54mm)	2.730" (69mm)	0.180" (5mm)	0.625" (16mm)
CAGE	320	1 ¹ ⁄4"	1.250" (32mm)		2.250" (57mm)	2.855" (73mm)		
CAGE	322	1 ³ ⁄8"	1.370" (35mm)		2.375" (60mm)	2.980" (76mm)		
CAGE	326	15⁄8"	1.620" (41mm)		2.625" (67mm)	3.230" (82mm)		0.750" (19mm)
CAGE	334	2 ¹ /8"	2.120" (54mm)		3.125" (^{79mm})	3.730" (^{95mm})		

Glide to

Position

Step 1: Spread open Cush-a-Glide, and place it over tube, pipe, or hose **Step 2:** Secure one side of Cush-a-Glide with a fastener of your choice **Step 3:** Simply glide tube or pipe through the Cush-a-Glide to desired position **Step 4:** Fasten second side of the Cush-a-Glide







ZSIINC.COM | 800-323-7053

ZSi & Wesanco are part of the Ideal Tridon Group. Learn more at idealtridongroup.com © Copyright 2024 Ideal Tridon Group / Printed & Designed in the USA / 01-24